www.pharmaerudition.org

ISSN: 2249-3875



# International Journal of Pharmaceutical Erudition

### Research for Present and Next Generation





#### **Review Article**

#### CURRENT STUDY ABOUT PHARMACOLOGICAL PROPERTIES OF PYRAZOLE

#### Neetu Singh\*, Sujeet Kumar Gupta and Lavkush Tiwari

\*Department of Pharmaceutical Chemistry,Hygia Insititute of Pharmaceutical Education and Research, Ghaila road, Gazipur Balram Rd, Lucknow, Uttar Pradesh 226020

Pyrazole is a heterocyclic motif and has a place in the field of medical chemistry. The pyrazole moiety plays an important role in many biologically active compounds and therefore represents an interesting combination and a medicinal chemical template. Furthermore, pyrazole is also widely used as a useful synthon in organic synthesis. This review includes a recent literature review on the synthesis of pyrazole derivatives and biological research reporting methods. Derivatives of pyrazole are considered the most active heterocyclic compounds in nature, with a wide range of diverse biological and pharmacological activities, such as antibacterial, antifungal, anti-inflammatory and antitubercular, Anticancer, analgesic, anticonvulsant, anti-obesity, antidepressant, anti-leishmania, antioxidant activity. The recent success of pyrazole COX2 inhibitors has further highlighted the importance of these heterocycles in medical chemistry.

**Key Words:** Pyrazole, Pharmacological Activity, Anti-inflammatory, Analgesic, Anti-microbial activity, Anti-cancer.

#### INTRODUCTION

five-membered **Pyrazoles** are chemical compounds that contain a heterocycle with three head-to-head carbons and two nitrogen atoms. Pyrazole kind ligands are very significant in organometallic chemistry due to their wide usage area.[1] Pyrazole is a heteroaromatic 5membered compound comprising two adjacent nitrogen atoms. NH-pyrazoles because they have a pyridine-type proton-acceptor nitrogen atom (C=N) and one pyrrole-type nitrogen atom (N– H) that show proton-donor behavior that can perform as both moderately weak acids and weak bases.[2]

Pyrazole shows a broad range of biological and synthetic applications. More than a few

pyrazole-based drugs namely, rimonabant, and fezolamine, difenamizole, celecoxib, etc., with excellent, anti-obesity, antidepressant, analgesic, and/or anti-inflammatory activities have been established and are used to treat numerous diseases.[3]

In 1883 the term pyrazole was invented by Knorr. Pyrazole informs pharmacological effects on human beings it states to a group of simple aromatic heterocyclic compounds. Pyrazole is rare in nature classified as an alkaloid. In 1959, from seeds of watermelons the first natural pyrazole, 1-pyrazolyl-alanine was isolated.[4] The pyrazole moiety is a versatile lead molecule in pharmaceutical development and has a wide



range of biological activities and pharmacological activities such as anti-bacterial [5], antifungal [6] anti-inflammatory [7], antitubercular [8], anticancer [9], analgesic [10], anticonvulsant [11], anti-obesity [12],antidepressant [13], anti-leishmanial [14], antioxidant [15] activities.

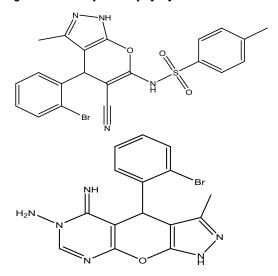
## PHARMACOLOGICAL SIGNIFICANCE OF PYRAZOLE

#### 1. Anti-Malignancy activity:

Nashwa M. Saleh et al. (2020) worked on the synthesis of varied fused pyrazole derivatives, novel pyrazole-based derivatives with 2bromophenyl moiety were synthesized by fusing different heterocyclic rings to the pyrazole so on study the resulting anticancer effects and the potent anticancer most agent, reported compound 3 and compound 9 by inhibiting EGFR (IC50 =  $0.06\mu$ M), VEGFR-2 (IC50 = 0.22µM) respectively in comparison to reference erlotinib (IC50=10.6µM) drug. and sorafenib(1.06 µM). These are targets for cancer treatment as they are very important in tumor development as well as in angiogenesis and metastasis.

3	-	9	

These results were supported by docking studies of those two compounds within the active sites of both enzymes to an elevated understanding of their mode of action that led to good inhibitory activity. [16]

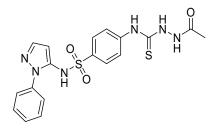


Mohamed S. A. El-Gaby et. al (2017) developed anticancer drugs that have anticancer activity against Ehrlich ascites carcinoma cells (EAC) newly synthesized compound pyrazole carrying sulfonamide, acetyl, and thiosemicarbazide. moieties in one molecule compound 7 (with IC50 value = 2.14  $\mu$ g/ml) exhibited higher anticancer activity than the doxorubicin reference drug (with IC50 value = 43.6  $\mu$ g/

Compound	IC <sub>50</sub> μM			
	HEPG2	EGFR	VEGFR2	
3	4.07	0.06	0.85	
9	2.30	0.16	0.22	
Erlotinib	10.6	0.13	0.20	
Sorafenib	1.06	-	0.03	



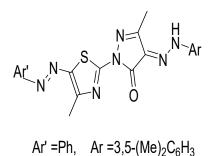
ml). The active compound 7 might be considered a useful template for further development to get a stronger anti-cancer agent and the structure was confirmed based on analytical and spectral data.[17]



#### Compound 7

Abdelwahed R. Sayed1 et.al (2019 have been reported to Pyrazoles possess many biological activities. Cytotoxicity of the pyrazole derivatives descending order of activity of the new compounds was as follows: 10a>6d>3a>21>15a. The phenylhydrazothiazolone10a showed higher antitumor inhibitory activities against HepG-2 cell lines also considered as a promising scafold anti-liver cancer chemotherapeutic and deserves further optimization and in-depth biological studies (IC50 value of IC50=2.20 $\pm$ 0.13 µg/mL) than the standard doxorubicin drug (IC50 value of 3.07±0.27 µg/mL) used as reference drug.[18]

Yushan Huang et al. (2020) synthesized A sequence of 3-phenyl-1-phenylsulfonyl pyrazoles containing an aminoguanidine moiety for their anticancer activities. All was compounds exhibited outstanding activity against investigated cancer cells, with IC50

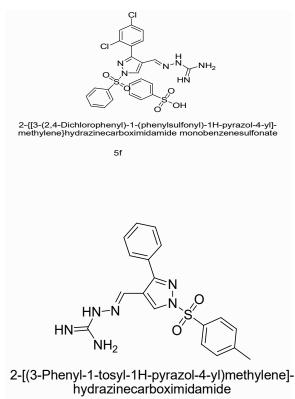


6d

values ranging from 1.90 to 54.53 µM. Compound 5f showed prominent cytotoxicity with IC50 = 1.90  $\mu$ M against A549 cells, while exhibiting lower inhibitory activity against 293T cells (IC50 = 41.72  $\mu$ M), indicative that it has the potential for a decent therapeutic index as an anticancer drug. The highest activity against A549 cells was exhibited by compound 5f (IC50 = 1.90 µM), followed by compounds **5b**, **5j**, and **5n** (IC50 = 2.49, 2.71, 2.38 µM, respectively) comparable inhibitory activity with 5-fluorouracil, of which IC50 value was 2.94 µM. The highest activity against HeLa cells was exhibited by compound **5a** (IC50 =  $3.21 \mu$ M); compounds **5f** and **5i** (IC50 = 4.75, 4.70  $\mu$ M, respectively) also exhibited good activities when compared with 5-fluorouracil (IC50 = 5.72 µM).[19]

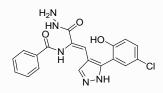
Marwa S. Salem et al. (2020) designed compounds the confirmed compounds, pyrazolbenzamide and pyrazoldihydrotriazinone derivatives where they exhibited maximum important antiproliferative value in contrast to the two cell lines. Their discoveries suggest that the designed compounds may be considered promising antiproliferative agents. By using MTT

www.pharmaerudítion.org Aug. 2021, 11(2), 1-21



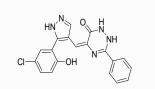
5i

assay were evaluated the cytotoxic activities were against HCT-116 and MCF-7 cell lines. Pyrazolbenzamide derivative(IV), pyrazoldihydrotriazinone derivative(VI), and pyrazolodiphenyldihydrotriazinone (VII) were found to show the most effective levels of activity against the two cell lines compared to the reference anticancer drug doxorubicin (IC50 5.23 and 4.17 µg/mL, respectively). [20]

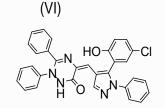


2-Benzamido-3-(5-(5-chloro-2-hydroxyphenyl)-1H-pyrazol-4-yl)acrylohydrazide

(IV)



5-((5-(5-Chloro-2-hydroxyphenyl)-1H-pyrazol-4yl)methylene)-3-phenyl-1,2-dihydro-1,2,4-triazin6(5H)-one



5-((5-(5-Chloro-2-hydroxyphenyl)-1-phenyl-1 H- pyrazol-4-yl)methylene)-2,3-diphenyl-1,2-dihydro1,2,4-triazin-6(5H)-one

(VII)

## Table 1: IC50 values of compounds in an MTT assay against HCT-116 and MCF-7 cell lines

Compound	In vitro cytotoxicity IC50, µg/mL		
	HCT-116	MCF-7	
DOX	5.23 ± 0.2	4.17 ± 0.2	
(IV)	8.34 ± 0.4	4.98 ± 0.3	
(VI)	9.29 ± 0.7	10.75 ± 0.9	
(VII)	7.74 ± 0.8	9.48 ± 0.9	

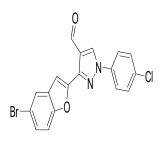
#### 2.Anti -inflammatory activity:

The synthesis of the primary pyrazole antipyrine in 1887, several other derivatives are screened for antipyretic, anti-inflammatory, and analgesic activities.[21]

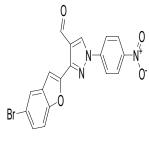
Kenchappa Ra et al. (2020) synthesized a sequence of benzofuran pyrazole derivatives were synthesized. The synthesized derivatives were characterized by various spectroscopical techniques. Derivatives were estimated for antiinflammatory and analgesic activity. All the



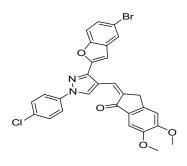
synthesized compounds, 4a, 4d and 4h and (5a-5j) were performed for preliminary screening of their analgesic and anti-inflammatory activities at a solitary amount of 100 mg/kg in mice by acetic acid induced writhing test and carrageenan-induced rat paw edema model respectively. Among the confirmed compounds, 5d, 5g and 5h were create to have progressive analgesic activity with % of protection ranging from 50.4960.53 and the compounds 4d, 4h and 5d showed auspicious anti-inflammatory activity with % of protection 66.62-72.23.[22] Khaled R.A. Abdellatifa et al (2019) New series of pyrazole derivatives possessing amino /methane sulphonyl moiety as COX-2



4d

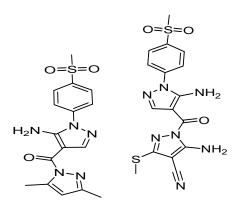


4h



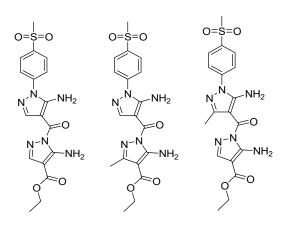
5d

pharmacophore were designed and synthesized. All compounds were evaluated for both in vitro COX inhibition and invivo antiinflammatory activities and all of them were more potent against COX-2 than COX-1 showed good invivo antiisozyme and inflammatory activity. Compounds Va, Vla, Vic and VIIa-c showed good COX-2SI (246.8-353.8) in comparison with the COX-2 selective drug; celecoxib (326.7). Also, they showed good anti-inflammatory activity with edema inhibition(51-86and83-96%) relative to celecoxib (60.6 and 82.8%) after 3 and 5hr respectively. Additionally, these potent results Va, Vla, Vic, and Vlla-c were suggestively less ulcerogenic (ulcer indexes =0.7-2.0) compared to reference drugs indomethacin (ulcer index =21.3) and were of acceptable ulcerogenic when compared with then on-ulcerogenic reference drug celecoxib (ulcer index=1.3). The obtained ulcerogenic liability data exposed the gastric safety of these derivatives which was confirmed by the histopathological investigation.[23]



Va

Vla

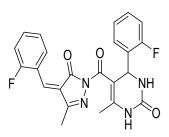


#### VII(a-c)

#### 3. Anti-microbial:

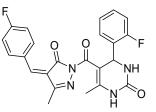
Pyrazole derivatives were exhibited powerful antimicrobial activities.[24]

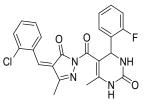
N. C. Desai et al (2018) they have synthesized novel analogues in which pyrazole scaffold was DHPMs(dihydropyrimidinone) linked to the their antimicrobial activity systems and were designated. The cytotoxicity newly synthesized compounds were characterized by using IR, proton nuclear magnetic resonance (PNMR), carbon-13 nuclear magnetic resonance and mass spectral performance. Derivatives 4b, **4c**, **4f**, **4g**, **4i** and **4j** were the greatest active results identified during antimicrobial activity screening. On the foundation of antibacterial activities, it was detected that compounds 4b and 4c exhibited activity against methicillin resistant *Staphylococcus aureus* with minimum inhibitory concentrations of 12.5 and 6.25  $\mu$ g/ml, respectively and ciprofloxacin used as the



4b

4c





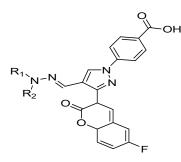
4f

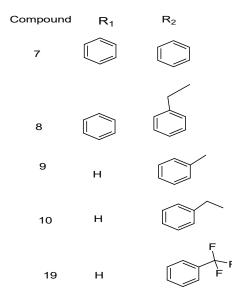
standard antibacterial drug. The antimicrobial activity facts of the synthesized derivatives directed that electron withdrawing groups for



example fluoro and chloro at *ortho* and *para* situation in targeted molecule improved the antibacterial, antifungal and MRSA activities as well as negative cytotoxic effect.[25]

Rawan Alnufaie et.al (2020) they have informed the synthesis of novel hydrazone derivatives of coumarin-derived pyrazoles and they synthesized 31 novel pyrazole derivatives. These novel derivatives were established against several bacterial strains, and found numerous molecules, which exhibited





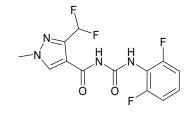
auspicious results with MIC values as low as www.pharmaerudítion.org Aug. 2021, 11(2), 1-21 1.56 g/mL and found that fluoro-substituted derivatives are more potent than the hydroxysubstituted compounds. Strong derivatives are growth inhibitor of MRSA biofilms and eliminated the preformed biofilm more resourcefully than the positive control, vancomycin. One of the potent molecules (19) exhibited actual mild toxicity when comparison the IC<sub>50</sub> against HEK293 cells to the MIC against bacteria. Novel coumarin-substituted pyrazole derivative is stated and these derivatives have exposed potent actionin contrast to MRSA (methicillin-resistant Staphylococcus aureus) with minimum inhibitory concentration (MIC) as low as 3.125  $\mu$ g/mL.[26]

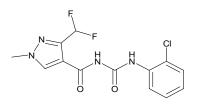
#### 4. Antifungal Activity:

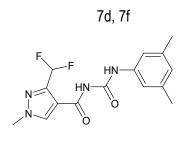
Li Qiao et al. (2019) they were synthesized nine novel difluoromethyl pyrazole acyl urea compounds. The in vivo fungicidal activities were considered against Corynesporamazei, Botrytis cinerea, Fusarium oxysporum, and Pseudomonas syringae, respectively. The bioassay consequences indicated that around of them displayed virtuous control effective (around 50 and 80%) against P. syringae and B. cinerea at 50 mg/L, respectively, which is improved than control. It is imaginable that difluoromethyl pyrazole acyl urea compounds can be a potent compound for the progress of novel fungicides against the two fungi with further structure optimization. In addition, docking model was deliberate to establish structure-activity relationship of difluoromethyl pyrazole acyl urea



derivatives. Derivative **7d**, **7f**, and **7g** showed decent (nearly 80%) activity against B. cinerea, although the inhibitory of the control is 67.27%.[27]



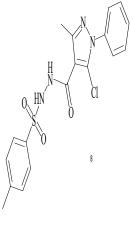




#### 7g

Edwin González-López et al. (2020) synthesized four new pyrazol-4-carboxamide derivatives (PCD), Synthesized compounds were estimated against one fungal strain of Colletotrichum gloeosporioides BA3, fungus that originates numerous fatalities to farmers around the world, complete in vitro sensitivity tests. The derivative **8c** displayed improved inhibiting performance against Colletotrichum gloeosporioides BA3, persuading a lag phase of almost 2.77 days. The compound 8c was the derivative with the highest mycelial inhibition, with 29.3, 56.1, and 61% of inhibition for derivative concentrations of

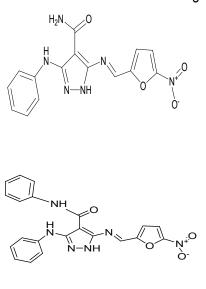
1, 5, 10 mM, respectively.[28]



#### 8c

#### 5. Anti-bacterial activity

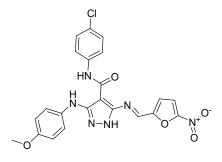
Ashraf S. Hassan et al. (2020)synthesized asequence of nitrofurantoin correspondents bearing furan and pyrazole scaffolds were considered and synthesized and for evaluation of their antibacterial properties against Gram +ve and Gram -ve bacteria then comparing with nitrofurantoin used as a reference drug. For treating urinary infectious diseases used Nitrofurantoin as an effective drug.

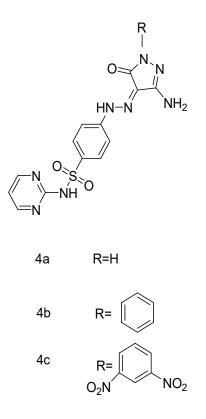


7a, 7b



The estimation displayed that the threederivatives **7a**, **7b** and **7g** have the maximum antibacterial activities contrary to Escherichia coli and Salmonella typhimurium bacteria.[29]





7g

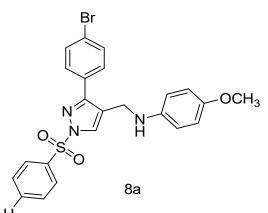
H. A. El-Sayed et al (2019) they Synthesized novel sequence of pyrazoles derivative is developed from sulfaguanidine .approximately synthesized compounds was tested against Gram +ve Staphylococcus aureus and Bacillus cereus, and Gram -ve Pseudomonas aeruginosa and Acinetobacteria, by using well diffusion method The antimicrobial activity was expressed by the diameter of inhibitory zone compared with that of amoxycillin used as the standard. According to the accumulated data (see the table), the compounds 3c, 3d, 4a-4c, 5a, 5c, 6a–6c, 10, and 14a, 14b demonstrated antibacterial activity Structures high of molecules of were confirmed by the spectral data, for example, in the IR spectrum the 1H NMR spectrum ,13C NMR spectrum.[30]

#### 6. Anti-viral activity:

Rossella Fioravanti et al. (2019) theydesigned and synthesized A sequence of novel pyrazole derivatives the new derivatives were assessed in cell-based assays for their cytotoxicity and antiviral activity counter to a greatpiece of RNA and DNA viruses of public health significance. Normally, the verified compounds the majority of derivatives were able to interfered with YFV and RSV replication in the micromolar variety showing a patentdevelopment in potency and discrimination with respect to the standard inhibitors 6-azauridine and ribavirin,



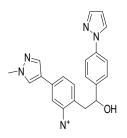
respectively. The overview of a p-methoxy substituent on the phenylsulfonyl group completely abolished the anti-RSV activity and condensed or rejected the strength against YFV. Compound **8a** was the most strong and selective inhibitor of BVDV replication (EC<sub>50</sub> =  $5.6\mu$ M, SI > 17.9).[31]

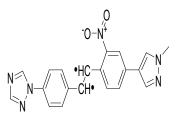


Laurène Da Costa et al. (2019) they developed a new series of pyrazolic compounds that effectively prevents rhinovirus replication. Compounds 10e and 10h performed as earlystage inhibitors of rhinovirus infection with a broad-spectrum activity against RV-A and RV-B species (EC50 < 0.1  $\mu$ M). they have also dynamics resistance estimated the of appearance of these auspicious compounds and their in vitro genotoxicity.[32]

#### 7. Antitubercular Activity:

Gautam Kumar et al. (2020) they proposePyrazole, coumarin, also quinoline are therapeuticallysignificant moieties. Trendy this investigation, two sequence of novel pyrazole– coumarin chalcones also pyrazole–quinoline chalcones were synthesized by means of multiple-step reactions. Entirely the synthesized



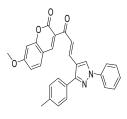


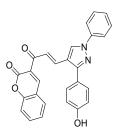
#### 10e, 10h

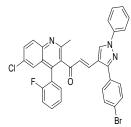
compounds were fine characterized by means ofdiverse spectroscopic performancesas well as 1 H and 13C nuclear magnetic resonance, high-resolution mass spectroscopy, and electrospray ionization-mass spectrometry. The derivative wasestimated for their antitubercular activity compared to the Mycobacterium tuberculosis H37Rv strain exploitation the microplate Alamar Blue assay, and the minimal inhibitorv concentrations (MIC) of the compounds were investigated. Amongst the verified compounds, compounds 3e, 3u, and 7h presented an MIC value of 3.125 µg/ml, and they were initiate to be nontoxic. Molecular docking studies of the derivatives with the enzyme DprE1 exposed the possible mechanism of action. The chalcone compounds displayed binding affinity values among -7.047



and -9.353 kcal/mol. ADME parameters were projectedby means of the QikProp module of the Schrödinger software, and these compounds revealed good pharmacological also oral absorption possessions.[33]



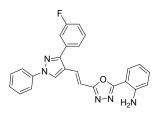


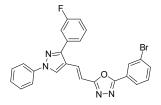


#### 3e, 3u,7h

Pravin P. Honmaneet al. (2020) A novel sequence of pyrazole acrylic acid created oxadiazole and amide derivatives were synthesized and evaluated for larvacidal and antitubercular activity. oxadiazoles besides pyrazole are significant heterocyclic motifs, which are of excessive research awareness due

to their potential importance in pharmaceutical chemistry. The consequences of bioassay counter to Helico verpaarmigera also Plutellaxylostella designated that derivatives **6b** and **6d**displayedextraordinary larvicidal activity. Approximately compounds exhibitedexciting activity in contrast to four Mycobacterium strains: M. intercellulari, M. xenopi, M. chelenealso M. smegmatis.[34]





6b

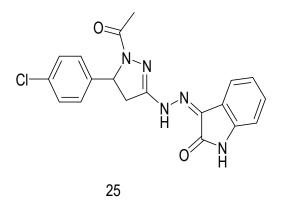
6d

#### 8. Anticonvulsant activity:

Deweshri R. Kerzare et al. (2021) synthesize a sequence of indole-linked pyrazole compounds evaluate their probable action also as anticonvulsant agents via a suitable synthetic route and estimated experimentally by the electroshock test. The maximal greatest dynamic compound 25 showed an ED50 of 13.19 mmol/kg, a TD50 of 43.49 mmol/kg, also a high protective index of 3.29, compared through the reference drug diazepam. The

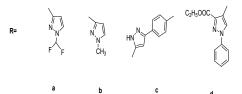


3D-QSAR plots provided visions into the structure–activity relationship of these derivatives, which may encouragement in the strategy of potent benzopyrrole compounds as anticonvulsant agents So, this investigation can make a excessive influence on those medicinal chemists who effort on the development of anticonvulsant agent.[35]



time at what time compared to the standard drug amitriptyline. Pharmacological investigation exhibited that compounds **3a-d** exhibit anticonvulsant also antidepressant properties [36]



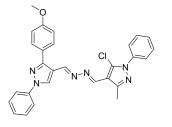


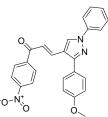
Nataliia Polish et al. (2020) reported the novel heterocyclic compound Amino pyrazole Derivatives of Naphthoguinone have been synthesized by chlorine atom substitution in 2,3dichloro-1,4-naphthoguinone to pyrazole or pyrimidine fragments. The structures of these derivatives have been established by FT-IR, ESI-MS, 1H-NMR, 13C-NMR also elementary analysis. The Synthesized derivatives were estimated for their anticonvulsant action in a pentylenetetrazole (PTZ)-convulsion model also antidepressant activity in the forced swimming test (FST). In addition, these derivatives influenced prolonged antidepressant belongings significantly reducing the duration of immobility

#### 9. Antileishmanial Agents

Adnan A Bekhit et al. (2018) reported novel open chain also cyclized compounds containing pyrazole scaffold were considered, synthesized and estimated as antileishmanial compounds.In silico reverse docking experiment recommended Leishmania chief pteridine reductase (Lm-PTR1) as a presumed target for the synthesized derivatives. Derivative 3i also5presented the maximum antileishmanial activity with IC50 values of  $1.45 \pm 0.08 \,\mu\text{M}$  and  $2.30 \pm 0.09 \,\mu\text{M}$ , respectively, for the amastigote form. In vitro antileishmanial screening in contrast to L. major promastigotes also amastigotes using miltefosine and amphotericin B as a standard

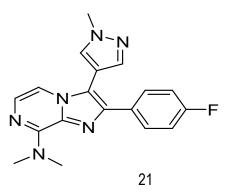
drug exhibited that the majority of the derivatives showed activity advanced than miltefosine.[37]





#### 3i and 5

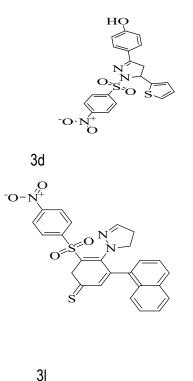
Marc-Antoine Bazin et al. (2020)reported a potent imidazo[1,2-a] pyrazine-based antileishmanial hit derivative targeting L-CK1.2 at low micromolar ranges. Here they designated structurally related, safe also selective with antiparasitic compounds endowed properties, better than miltefosine, the reference therapy by oral route. L-CK1.2 homology model providing the primary operational explanations of the role of 4-pyridyl (CTN1122) and compound 21 moieties, at the position 3 of the central core, in the low micromolar to nanomolar L-CK1.2 inhibition, whereas N- methylpyrazole derivative 11 continued inactive against the parasite kinase the Leishmaniasis establishes a nunembellished public healthiness problem.[38]

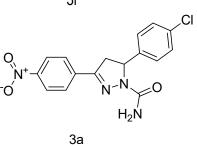


10.Anti-depression and Anti-anxiety activity:

Avinash C. Tripathi et al (2018) A novel series of pyrazole derivatives were synthesized in considerable yields by by means of conventional also microwave assisted synthetic methods. Pharmacological studies exposed that derivative 3dshowed maximum antidepressant action derivative3I was initiate though, to be greatestactive anxiolytic agent at the confirmed doses (50 and 100 mg/kg b.w.), when associated to the control group. Molecular docking simulations recognized the conceivable mechanism of their neuropharmacological properties, with estimable affinity on the way to MAO-A protein. [39]

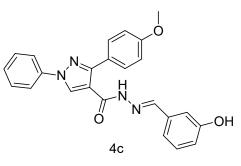
B.C. Revanasiddappaet al. (2020) reported in this current investigation a sequence of substituted pyrazolines has been synthesized by reacting chalcones also semicarbazide in methanol medium. Wholly the designation derivatives were evaluated for their in-vivo antidepressant activity by TST (tail suspension test) and FST (forced swimming test) methods. Compound **3a** was initiate to display reasonable antidepressant activity in contrast to reference Imipramine.[40]





#### 11. Antimalarial Activity:

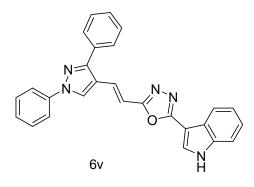
Adnan A. Bekhit et al (2019) reorted Novel 1,3,4-trisubstituted pyrazole derivatives were synthesized also estimated for their antiplasmodial action. Derivative 4c exhibited the maximum in vitro antimalarial action, 13-fold higher than reference chloroquine phosphate. Molecular docking of the greatest active derivative against the wild type and guadruple mutant pf DHFR-TS structures reorganized the in vitro antimalarial activity. Moreover, these derivatives displayed rational in silico drug resemblance also pharmacokinetic possessions. Toxicity studies of the utmost dynamic compounds exposed that all verified derivatives were non-toxic also well-tolerated up to 150 mg/kg via oral route and 75 mg/kg via parentral way. Furthermore, cytotoxicity assessment exposed that compound 4c was the minimum toxic derivative with IC50 value 70000- fold advanced than IC50 value associated to the antimalarial activity [41]



Garima Verma et al. (2018) reported the synthesis of pyrazole acrylic acid based oxadiazole by means of multi-step reaction pathways. Schizont maturation inhibition assay was working to regulate antimalarial potential. Derivative **6v** appeared as the greatest strong antimalarial agent directing falcipain-2 enzyme. Drug counterfeiting also non-adherence to the behavior regimen have meaningfully involved to growth also spread of multidrug resistance that has emphasized the need for expansion of new additional well-organized antimalarial and medications. Moving on the same passageway, Further, Microscopic view evidently designated development of apoptotic bodies, chromatin condensation, shrinkage of cells also bleb

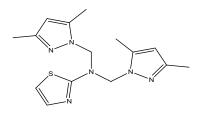


development. Validation of the consequences was attained exploitation molecular docking lessons. From the gotten outcomes, it was detected that cyclization (oxadiazole) preferred antimalarial action.[42]

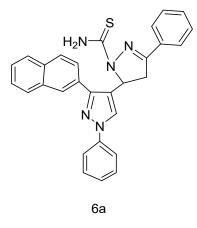


#### 12. Antioxidant activity

Yassine Kaddouri et. al (2020) reported and designed heterocycle compounds new comprising pyrazole moieties and preparation created on the condensation reaction. Their constructions were long-established with FTIR, 1 H and 13C NMR analyses. Diphenyl picrylhydrazyl (DPPH) scavenging assay was uses to estimate their antioxidant probable. The derivative4 displayed the greatest antioxidant action with an IC50 1/4 4.67 µg/mL, whereas IC50 values of the other derivatives were initiate to be ranging from 20.56 to 45.32 µg/mL.[43] Sahar A. Ali et al. (2020) report the design, synthesis molecular modelling and biological evaluation of novel hybrids encompassing pyrazole naphthalene also pyrazoline or



isoxazoline moiety. Chalcones were synthesized professionally and were using as starting materials for synthesis of a diversity of heterocycles. An innovative series of pyrazoline, phenylpyrazoline, isoxazoline and pyrazoline carbothioamide derivatives were synthesized and screened for in vitro antioxidant activity by means of DPPH (2,2-diphenyl-1picrylhydrazyl), NO (nitric oxide) and superoxide radical scavenging assay in addition to 15lipoxygenase (15-LOX) inhibition activity. Oxidative stress is one of the main causes of significant severe diseases. The encounter of



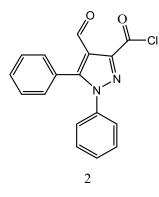
novel potent antioxidants with high efficacy and low toxicity is an excessive request in the ground of medicinal chemistry. Molecular

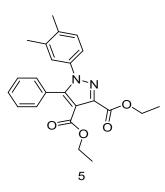


docking of derivative **6a** recommended its appropriate binding at the active site compact of the human 15-LOX which clarifies its potent antioxidant action in contrast with reference drugs ascorbic acid.[44]

#### 13. Carbonic Anhydrase Inhibitors:

Fikret Turkan et al (2019) reported a novel series of replaced pyrazole derivatives were





synthesized and developed as active inhibitors of the cytosolic carbonic anhydrase I and II isoforms (hCA I and II) and acetylcholinesterase (AChE) enzymes through Ki values in the range of  $1.03 \pm 0.23-22.65 \pm 5.36\mu$ M for hCA I,  $1.82 \pm 0.30-27.94 \pm 4.74\mu$ M for hCA II, and  $48.94 \pm 9.63-116.05 \pm 14.95\mu$ M for AChE, respectively. Docking investigation were executed for the further most vigorous derivative 2 and 5, and binding mode amongst the compounds also the receptors were strong minded.[45]

#### Conclusion:

In this article, we mention different ways to synthesize pyrazole derivatives. These steps include condensation, followed by cyclization or multicomponent reaction (MCR), which canbe carried out step by step or in a pot; be it simple reflux / stirring or microwave radiation, it has been successfully achieved under different conditions. A heterocyclic ring of the category mentioned above is obtained. Most preparation methods include phosphorous oxychloride (POCI3), dimethyl formamide, acetamide, and hydrazine as common reagents for the synthesis of pyrazole-linked heterocyclic skeletons. Furthermore, many series of N, S and O substituted fused six-membered pyrazole heterocycles have been constructed with potential yields. Therefore, these protocols provide convenient strategies to anneal different heterocyclic nuclei with a wide range of biologically activepyrazoles, thus expanding the category of heterocyclic systems.

#### REFERENCE

1. Hinis, M., Singh, K., Erdönmez, D., & Menteş, A. (2021). Synthesis, characterization, and biological evaluation of new copper complexes of naphthyl pyrazole ligands. Turkish Journal of Chemistry, *45*(3), 634-646.



2. Tigreros, A., & Portilla, J. (2020). Recent progress in chemosensors based on pyrazole derivatives. RSC Advances, 10(33), 19693-19712.

 Kerru, N., Gummidi, L., Maddila, S., Gangu,
 K. K., & Jonnalagadda, S. B. (2020). A review on recent advances in nitrogen-containing molecules and their biological applications. Molecules, 25(8), 1909.

4. Eicher, & Hauptmann, S. (2003). The Chemistry of Heterocycles. Wiley VCH.

5. Liu, H., Chu, Z. W., Xia, D. G., Cao, H. Q., &Lv, X. H. (2020). Discovery of novel multisubstituted benzo-indole pyrazole schiff base derivatives with antibacterial activity targeting DNA gyrase. Bioorganic chemistry, 99, 103807.

6. Dahmani, M., Et-Touhami, A., Yahyi, A., Harit, T., Eddike, D., Tillard, M., &Benabbes, R. (2021). Synthesis, characterization, X-ray structure and in vitro antifungal activity of triphenyltin complexes based on pyrazole dicarboxylic acid derivatives. Journal of Molecular Structure, 1225, 129137.

 Abdellatif, K. R., Abdelall, E. K., Lamie, P.
 F., Labib, M. B., El-Nahaas, E. S., &Abdelhakeem, M. M. (2020). New pyrazole derivatives possessing amino/methanesulphonyl pharmacophore with good gastric safety profile: Design, synthesis, cyclooxygenase inhibition, anti-inflammatory activity and histopathological studies. Bioorganic chemistry, 95, 103540. 8. Nayak, S. G., Poojary, B., & Kamat, V. (2020). Novel pyrazole-clubbed thiophene derivatives via Gewald synthesis as antibacterial and anti-inflammatory agents. Archiv der Pharmazie, 353(12), 2000103.

9. Khumar, A. S., Kumar, K. N., Raja, C., & Ezhilarasi, M. R. (2020). In-vitro anticancer activity, antimicrobial and in-silico studies of naphthyl pyrazole analogues. Rasayan Journal of Chemistry, 13, 1199-1214.

10. Kenchappa, R., & Bodke, Y. D. (2020). Synthesis, analgesic and anti-inflammatory activity of benzofuran pyrazole heterocycles. Chemical Data Collections, 28, 100453.

11. Polish, N., Nesterkina, M., Marintsova, N., Karkhut, A., Kravchenko, I., Novikov, V., &Khairulin, A. (2020). Synthesis and Evaluation on Anticonvulsant and Antidepressant Activities of Naphthoquinone Derivatives Containing Pyrazole and Pyrimidine Fragments. Acta Chimica Slovenica, *67*(3), 934-939.

12. Alvarado, M., Decara, J., Luque, M. J., Hernandez-Folgado, L., Gómez-Cañas, M., Gómez-Ruiz, M., ... & de Fonseca, F. R. (2013). Novel antiobesity agents: Synthesis and pharmacological evaluation of analogues of Rimonabant and of LH21. Bioorganic & medicinal chemistry, 21(7), 1708-1716.

13. Tripathi, A. C., Upadhyay, S., Paliwal, S., & Saraf, S. K. (2018). Derivatives of 4, 5-dihydro



(1H) pyrazoles as possible MAO-A inhibitors in depression and anxiety disorders: synthesis, biological evaluation and molecular modeling studies. Medicinal Chemistry Research, 27(5), 1485-1503.

14. Bekhit, A. A., Saudi, M. N., Hassan, A. M., Fahmy, S. M., Ibrahim, T. M., Ghareeb, D., ... & Bekhit, A. E. D. A. (2018). Synthesis, molecular modeling and biological screening of some pyrazole derivatives as antileishmanial agents. Future medicinal chemistry, *10*(19), 2325-2344.

15. Kaddouri, Y., Abrigach, F., Yousfi, E. B., El Kodadi, M., & Touzani, R. (2020). New thiazole, pyridine and pyrazole derivatives as antioxidant candidates: synthesis, DFT calculations and molecular docking study. Heliyon, *6*(1), e03185

 Saleh, N. M., El-Gazzar, M. G., Aly, H. M.,
 Othman, R. A. (2020). Novel anticancer fused pyrazole derivatives as EGFR and VEGFR-2 dual TK inhibitors. Frontiers in chemistry, 7, 917.

 El-Gaby, M. S., Ghorab, M. M., Ismail, Z.
 H., Abdel-Gawad, S. M., & Aly, H. M. (2018).
 Synthesis, structural characterization and anticancer evaluation of pyrazole derivatives. Medicinal Chemistry Research, 27(1), 72-79.

 Sayed, A. R., Gomha, S. M., Abdelrazek, F.
 M., Farghaly, M. S., Hassan, S. A., & Metz, P.
 (2019). Design, efficient synthesis and molecular docking of some novel thiazolylpyrazole derivatives as anticancer agents. BMC chemistry, 13(1), 1-13. s

19. Huang, Y., Hu, H., Yan, R., Lin, L., Song, M., & Yao, X. (2021). Synthesis and evaluation of antimicrobial and anticancer activities of 3-phenyl-1-phenylsulfonyl pyrazoles containing an aminoguanidine moiety. Archiv der Pharmazie, 354(2), 2000165.

20. Salem, M. S., El-Helw, E. A., &Derbala, H. A. (2020). Development of chromone–pyrazolebased anticancer agents. Russian Journal of Bioorganic Chemistry, *46*(1), 77-84.

Turones, L. C., Martins, A. N., Moreira, L. K. D. S., Fajemiroye, J. O., & Costa, E. A. (2020). Development of pyrazole derivatives in the management of inflammation. Fundamental & Clinical Pharmacology.

22. Kenchappa, R., &Bodke, Y. D. (2020). Synthesis, analgesic and anti-inflammatory activity of benzofuran pyrazole heterocycles. Chemical Data Collections, 28, 100453

23. Abdellatif, K. R., Abdelall, E. K., Lamie, P. F., Labib, M. B., El-Nahaas, E. S., &Abdelhakeem, M. M. (2020). New pyrazole derivatives possessing amino/methanesulphonyl pharmacophore with good gastric safety profile: Design, synthesis, cyclooxygenase inhibition, anti-inflammatory activity and histopathological studies. Bioorganic chemistry, 95, 103540.

24. Al-Ghamdi, H. M. (2019). Synthesis and antimicrobial activity of novel pyrazole



derivatives. Oriental journal of chemistry, 35(1), 391.

25. Desai, N. C., Vaghani, H. V., Patel, B. Y., &Karkar, T. J. (2018). Synthesis and Antimicrobial Activity of Fluorine Containing Pyrazole-clubbed Dihydropyrimidinones. Indian Journal of Pharmaceutical Sciences, 80(2), 242-252.

26. Alnufaie, R., Raj KC, H., Alsup, N., Whitt, J., Andrew Chambers, S., Gilmore, D., &Alam, M. A. (2020). Synthesis and antimicrobial studies of coumarin-substituted pyrazole derivatives as potent anti-staphylococcus aureus agents. Molecules, 25(12), 2758.

Qiao, L., Zhai, Z. W., Cai, P. P., Tan, C. X.,
Weng, J. Q., Han, L., ... & Zhang, Y. G. (2019).
Synthesis, Crystal Structure, Antifungal Activity,
and Docking Study of Difluoromethyl Pyrazole
Derivatives. Journal of Heterocyclic
Chemistry, 56(9), 2536-2541.

28. González-López, E., León-Jaramillo, J.,
Trilleras, J., Grande-Tovar, C. D., Peralta-Ruiz,
Y., & Quiroga, J. (2020). Synthesis and
Evaluation of the Fungal Activity of New
Pyrazole-Carboxamides against Colletotrichum
gloeosporioides. Journal of the Brazilian
Chemical Society, 31(9), 1917-1925

29. Hassan, A. S., O Moustafa, G., Morsy, N. M., Abdou, A. M., & Hafez, T. S. (2020). Design, synthesis and antibacterial activity of N-aryl-3-(arylamino)-5-(((5-substituted furan-2-yl) methylene) amino)-1H-pyrazole-4-carboxamide as Nitrofurantoin<sup>®</sup> analogues. Egyptian Journal of Chemistry, 63(11), 3-6.

30. El-Sayed, H. A., Moustafa, A. H., Fadda, A. A., & Abd El-Rahman, K. E. (2019). Pyrazole and Nicotinonitrile Derivatives Synthesized from Sulfa Drugs, and Their Antibacterial Activity. Russian Journal of General Chemistry, 89(2), 339-347.

31. Desideri, N., Fioravanti, R., Proietti Monaco, L., Atzori, E. M., Carta, A., Delogu, I., & Loddo, R. (2019). Design, Synthesis, Antiviral Evaluation, and SAR Studies of New 1-(Phenylsulfonyl)-1H-Pyrazol- 4-yl-Methylaniline Derivatives. Frontiers in chemistry, 7, 214

32. Da Costa, L., Scheers, E., Coluccia, A., Casulli, A., Roche, M., Di Giorgio, C., ... &Vanelle, P. (2018). Structure-based drug design of potent pyrazole derivatives against rhinovirus replication. Journal of medicinal chemistry, 61(18), 8402-8416.

33. Kumar, G., Siva Krishna, V., Sriram, D., &Jachak, S. M. (2020). Pyrazole–coumarin and pyrazole–quinoline chalcones as potential antitubercular agents. Archiv der Pharmazie, 353(8), 2000077

 Honmane, P. P., Yadav, A. R., Singh, S. K.,
 Mohite, S. K. Synthesis of Pyrazole Acrylic acid based Oxadiazole and Amide Derivatives as Larvicidal and Antitubercular agents. Journal of Seybold Report ISSN NO, 1533, 9211

35. Kerzare, D. R., Menghani, S. S., Rarokar, N. R., & Khedekar, P. B. (2021). Development of



novel indole-linked pyrazoles as anticonvulsant agents: A molecular hybridization approach. Archiv der Pharmazie, 354(1), 2000100

36. Polish, N., Nesterkina, M., Marintsova, N., Karkhut, A., Kravchenko, I., Novikov, V., &Khairulin, A. (2020). Synthesis and Evaluation on Anticonvulsant and Antidepressant Activities of Naphthoquinone Derivatives Containing Pyrazole and Pyrimidine Fragments. Acta ChimicaSlovenica, 67(3), 934-939.

37. Bekhit, A. A., Saudi, M. N., Hassan, A. M., Fahmy, S. M., Ibrahim, T. M., Ghareeb, D., ... & Bekhit, A. E. D. A. (2018). Synthesis, molecular modeling and biological screening of some pyrazole derivatives as antileishmanial agents. Future medicinal chemistry, 10(19), 2325-2344.

38. Bazin, M. A., Cojean, S., Pagniez, F., Bernadat, G., Cavé, C., Ourliac-Garnier, I., ... & Marchand, P. (2021). In vitro identification of imidazo [1, 2-a] pyrazine-based antileishmanial agents and evaluation of L. major casein kinase 1 inhibition. European Journal of Medicinal Chemistry, 210, 112956

39. Tripathi, A. C., Upadhyay, S., Paliwal, S., & Saraf, S. K. (2018). Derivatives of 4, 5-dihydro (1H) pyrazoles as possible MAO-A inhibitors in depression and anxiety disorders: synthesis, biological evaluation and molecular modeling studies. Medicinal Chemistry Research, 27(5), 1485-1503.

40. Revanasiddappa, B. C., Kumar, M. V., & Kumar, H. (2020). Synthesis and Antidepressant Activity of Pyrazoline Derivatives. Dhaka University Journal of Pharmaceutical Sciences, 19(2), 179-184

41. Bekhit, A. A., Saudi, M. N., Hassan, A. M., Fahmy, S. M., Ibrahim, T. M., Ghareeb, D., ... & Bekhit, A. E. D. A. (2019). Synthesis, in silico experiments and biological evaluation of 1, 3, 4trisubstituted pyrazole derivatives as antimalarial agents. European journal of medicinal chemistry, *163*, 353-366.

42. Verma, G., Chashoo, G., Ali, A., Khan, M.
F., Akhtar, W., Ali, I., ... & Shaquiquzzaman, M.
(2018). Synthesis of pyrazole acrylic acid based oxadiazole and amide derivatives as antimalarial and anticancer agents. Bioorganic chemistry, 77, 106-124

43. Kaddouri, Y., Abrigach, F., Yousfi, E. B., El Kodadi, M., & Touzani, R. (2020). New thiazole, pyridine and pyrazole derivatives as antioxidant candidates: synthesis, DFT calculations and molecular docking study. Heliyon, *6*(1), e03185.

44. Ali, S. A., Awad, S. M., Said, A. M., Mahgoub, S., Taha, H., & Ahmed, N. M. (2020). Design, synthesis, molecular modelling and biological evaluation of novel 3-(2-naphthyl)-1phenyl-1H-pyrazole derivatives as potent antioxidants and 15-Lipoxygenase inhibitors. Journal of enzyme inhibition and medicinal chemistry, 35(1), 847-863



45. Ref Turkan, F., Çetin, A., Taslimi, P.,Karaman, M., & Gulçin, İ. (2019). Synthesis, biological evaluation and molecular docking of

novel pyrazole derivatives as potent carbonic anhydrase and acetylcholinesterase inhibitors. Bioorganic chemistry, 86, 420-427.